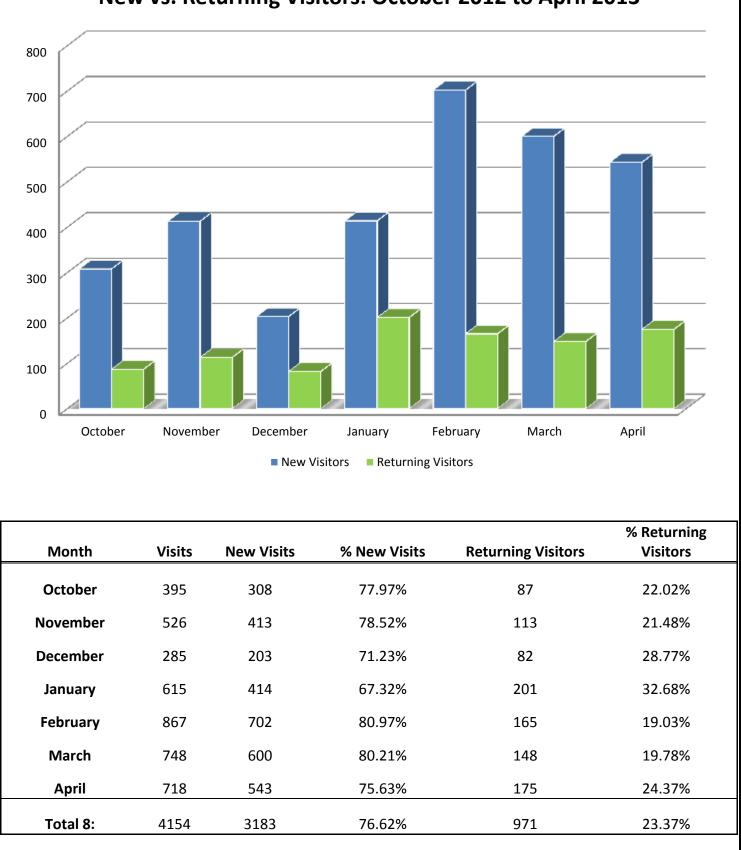
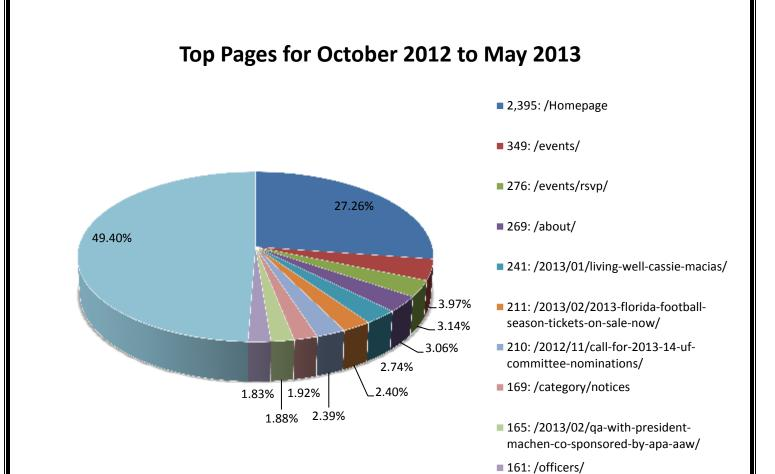


Visits Unique Visitors

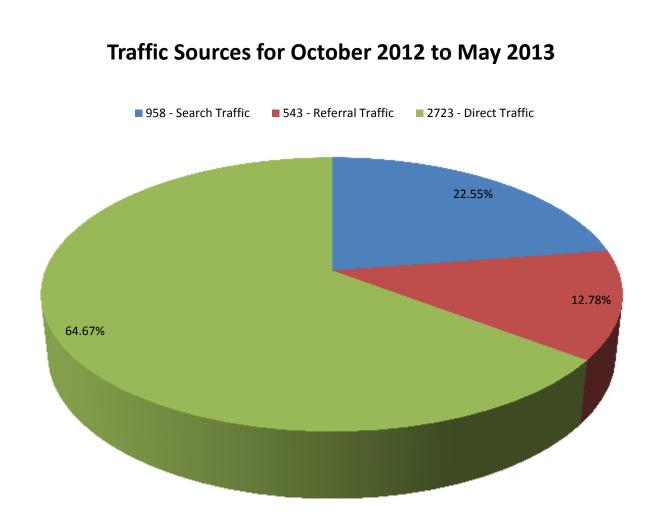
Month	Page views	Visits	Unique Visitors
October	864	395	329
November	989	526	465
December	534	285	244
January	1354	615	476
February	1735	867	765
March	1708	748	678
April	1389	718	626
Total 8:	8573	4154	3261



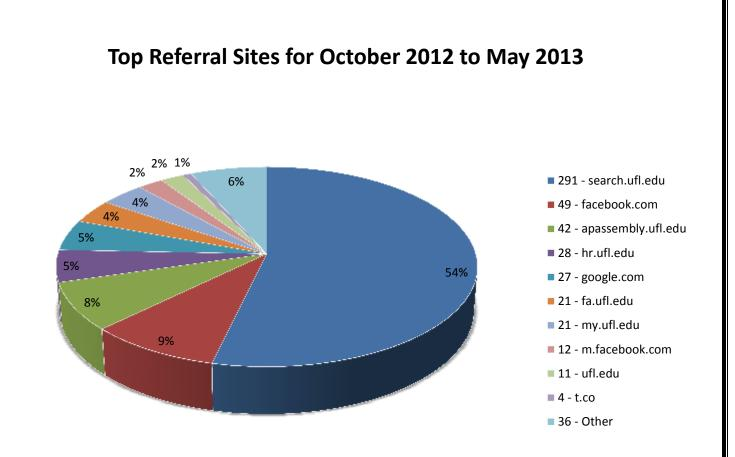
New vs. Returning Visitors: October 2012 to April 2013



		Page View
Page Name	Page views	%
/homepage	2395	27.29%
/events/	349	3.97%
/events/rsvp/	276	3.14%
/about/	269	3.06%
/2013/01/living-well-cassie-macias/	241	2.74%
/2013/02/2013-florida-football-season-tickets-on-sale-now/	211	2.40%
/2012/11/call-for-2013-14-uf-committee-nominations/	210	2.38%
/category/notices	169	1.92%
/2013/02/qa-with-president-machen-co-sponsored-by-apa-aaw/	165	1.87%
/officers/	161	1.83%
Other	4341	49.40%
Total 379:	8787	100.00%
10 of 379 displayed.		



Source	Total Visits	Percent
Search Traffic (User searches something the APA related)	956	22.55%
Referral Traffic (Other site refers user to the APA site)	542	12.78%
Direct Traffic (User goes directly to the APA site)	2741	64.67%
Total	4239	100.00%



Domain	Visits	Percent
search.ufl.edu	291	53.69%
facebook.com	49	9.04%
apassembly.ufl.edu	42	7.75%
hr.ufl.edu	28	5.17%
google.com	27	4.98%
fa.ufl.edu	21	3.87%
my.ufl.edu	21	3.87%
m.facebook.com	12	2.21%
ufl.edu	11	2.03%
t.co (twitter)	4	0.74%
Other	36	6.65%
Total 37:	542	100.00%
10 of 37 displayed		